

40 South Lake Drive Arlington, SD 57212 605-983-5547 Ipc@dakcamps.org

You are registered for #501 SonSeekers

> Check In: Friday June 28 7 pm

Check Out: Sunday June 30 10 am



DAK/MN Area
Central Camping Office
122 West Franklin Ave,
Suite 400
Minneapolis MN 55404
855-622-1973
info@dakcamps.org
www.dakcamps.org

Welcome to Camp!

#501

SonSeekers

June 28-30



I'm coming to camp! Now what?

We are very excited to have camp this year - and to share camp with YOU!

You'll have a great time doing fun camp activities like swimming, playing games, campfires, singing, growing in faith and eating great food. There will be lots of new adventures and friends.

<u>Two Weeks Before Camp</u> - Full payment for camp is due. And

be sure your Liability Waiver and
Public Relations Release and
Medical Information/Health Form
have been filled out online. (Or
bring them with you to camp - but
they are required to attend camp)



What happens when I get to camp?

- ► Go to the Welcome Area when you arrive at camp to check-in.
- ➤ Bring, or have completed on-line, your two forms:
 - Medical Information/Health
 - Liability Waiver and Public

Relations Release

- ► There will be a short health screening and you will have time to meet with our health care manager and go over your Health Form.
- All medications, prescribed or over-the-counter, must be given to the health care manager. All medication must be in original containers labeled with name and dosage.

- ➤ On the Health Form, please make sure that you list the people authorized to pick up your child (including yourself!) We can not release your camper unless that person's name is on the health form and they have a picture ID
- ► All spending money, will be given to camp staff at check-in. Any unspent money will be returned at the end of camp.
- ▶ Remember, campers are required to be supervised by their parents or guardians until they are completely checked-in.

See the next page for Packing List and more information. Contact us at Camp or at the Camping Office with questions.

Bring-a-Friend Reward

Share camp with a friend and save!

For each <u>new</u> camper you bring to camp, request \$25 off your registration fee. (Contact the Camping Office for information)

Lost & Found -

please label all your belongings before you leave home and check out the lost & found box during your check-out time. At summer's end, all unclaimed items will be donated to local charities.

Camp Store & Canteen

The Canteen will be available each day for campers to purchase snacks. Money can be left at check-in for campers to have on their accounts. Money not spent will be returned at check-out. The Camp Store has jackets, sweatshirts, caps, t-shirts, souvenirs, postcards and stamps for sale during camp and after check-out.

Packing List

What to Bring

- ☐ Signed Health & Waiver Forms if not completed online
- ☐ Medications needed during camp (in Rx bottle)
- ☐ Clothing for each day (rainy days too!)
- □ PJ's
- □ Jacket or sweatshirt
- ☐ Bath towel & washcloth
- □ Soap, shampoo, toothbrush & toothpaste
- ☐ Swimsuit, beach towel, sandals or water shoes
- ☐ Bible, notebook & pencil
- ☐ Sunscreen & insect repellant
- □ Tennis Shoes
- ☐ Sleeping bag (or bedding) & pillow
- ☐ Flashlight & extra batteries

What to Bring - Optional

- ☐ Money for Camp Store (turned in @ check-in)
- ☐ Camera (you won't have your cell phone)
- □ Hat

What NOT to Bring

- □ Pets
- ☐ Sports Equipment or electronics
- ☐ Fireworks or lighters
- ☐ Extra food, snacks or pop
- ☐ Alcohol, tobacco or drugs
- □ Weapons
- □ Vehicles (campers under 18)
- ☐ Cell phones/Smart Watch If campers bring a cell phone and/or smart watch, they will need to leave it with a camp staff member during check-in

Contacting Your Camper

Mail - Campers love mail! Please send mail at least 1 week in advance to start of camp to ensure your camper gets it.

The address is:
Lake Poinsett Camp
Camper's Name and Camp
40 South Lake Dr
Arlington SD 57212
One-Way E-Mail - You can email your camper at
LPcampers@dakcamps.org
On the subject line please put:
Camper Name and Camp Name.

Emergency Contacts - In the event

of an emergency, contact the

camp at 605-983-5547.

Check-Out Time

Your Check-Out date and time are on the front of this letter. Come to the Welcome Center to meet your camper. The Camp Store will be open - be sure to check it out. Campers will receive any **unspent store money** and any medications they turned in. You will be e-mailed a brief survey relating to your camper's experience. We ask that, if possible, it be completed shortly after reuniting with your camper. Your important feedback will help us better serve campers throughout the summer.

We are looking forward to a great time at Camp!

Follow us on social media to keep track of the action!



Lake Poinsett Camp Directions

Address:

40 S Lake Dr. Arlington, SD 57212

Contact Details:

(605) 983-5547 lpc@dakcamps.org

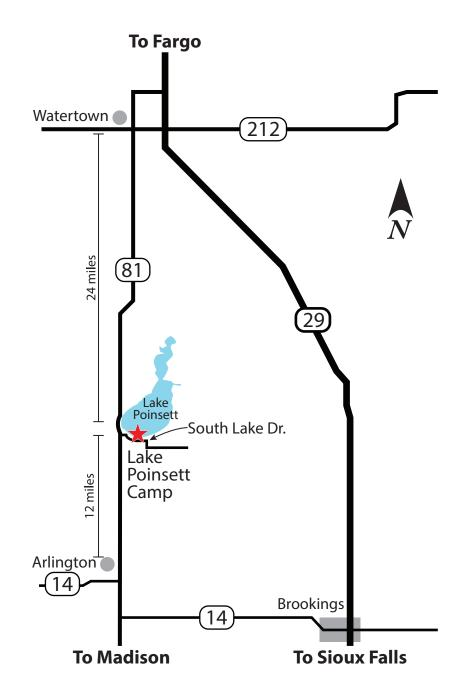
From Watertown, SD

- Travel 24 miles south on Hwy 81.
- Turn left on South Lake Dr. (also 196th St).
- Travel 2 miles to the camp entrance at 20 S Lake Dr.

From Arlington, SD

- Travel 12 miles north on Hwy 81.
- Turn right on South Lake Dr. (also 196th St) and travel 2 miles to the camp entrance at 20 S Lake Dr.

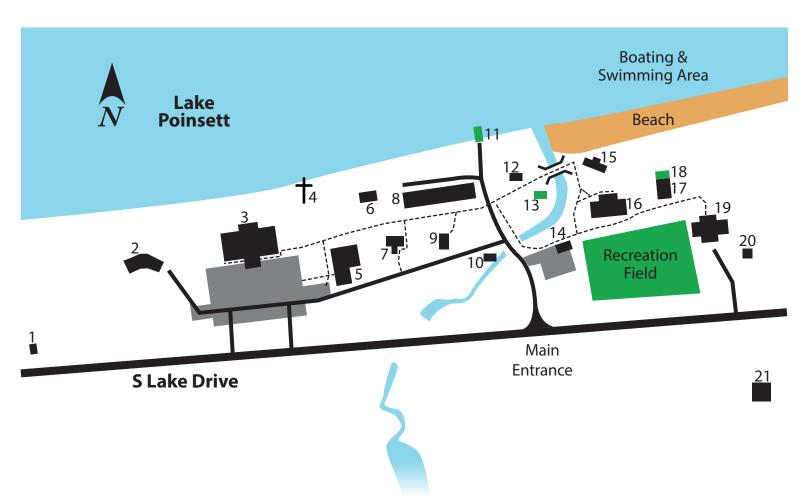
Note: If you're traveling to Living Waters Retreat Center or to the Lake Poinsett Camp Chapel, enter the parking lot at 40 South Lake Dr.





Lake Poinsett Camp Site Map

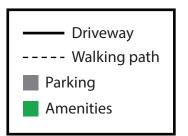




- 1. Storage Shed
- 2. Director's House
- 3. Retreat Center
- 4. Outdoor Chapel
- 5. Chapel
- 6. Staff Cabin
- 7. Staff House
- 8. Lower Main/Dining Hall

- 9. Camp Store
- 10. Staff Cabin
- 11. Boat Launch
- 12. Storage Shed
- 13. Ga-Ga, Volleyball,
- and Tether Ball Courts
- 14. Welcome Cabin

- 15. Lifequard Cabin
- 16. Hubbard Cabin
- 17. Voas Cabin
- 18. Voas Patio/Fire Pit
- 19. Grinager Cabin
- 20. Storage Shed
- 21. Maintenance Shop





Address:

40 S Lake Dr. Arlington, SD 57212

Contact Details:

(605) 983-5547 lpc@dakcamps.org www.dakcamps.org